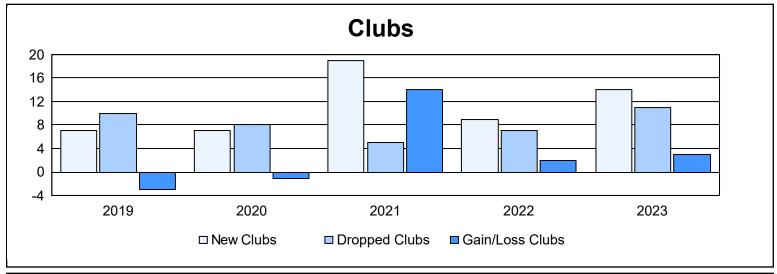
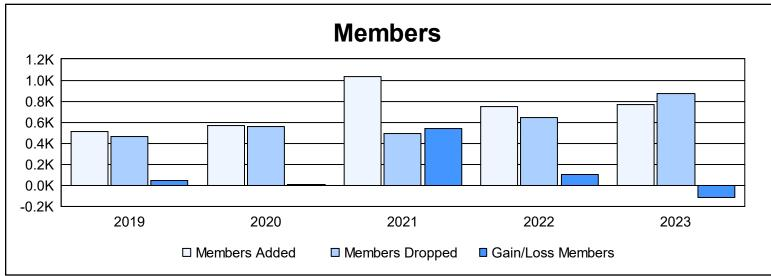
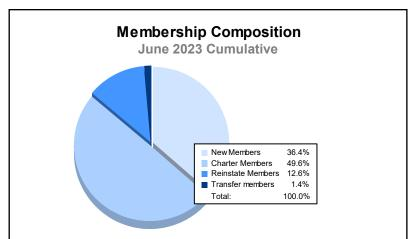
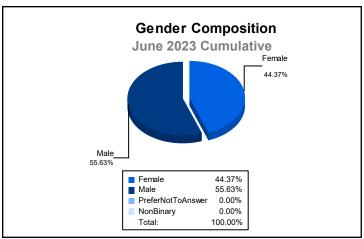
District 404 B2 As of June 2023 Cumulative

Year	New Clubs	Dropped Clubs	Gain/ Loss Clubs	New Members	Charter Members	Reinstate Members	Transfer Members	Total Member Added	Total Members Dropped	Gain/ Loss Members
2018-2019	7	10	-3	316	175	14	5	510	460	50
2019-2020	7	8	-1	232	264	66	6	568	558	10
2020-2021	19	5	14	503	502	27	2	1,034	495	539
2021-2022	9	7	2	483	238	26	3	750	643	107
2022-2023	14	11	3	278	379	96	11	764	876	-112
Average	11	8	3	362	312	46	5	725	606	119









MBR0065 Page 2 of 2 10/6/2023 2:54:34PM